

# iCO Pump Unit V2 Technical Datasheet





Part No: PU001-00

Dimensions: 342mm (W)x 342mm (D) x 495mm

Clearance requirement: 100mm of clear space required around on each side for ventilation

Voltage rating: 240V
Current rating: 13A

Power Supply Connection: Dedicated 16A fused supply from the NON RCD side of the board. Fire rated cable required

Inlet connection: 1/2" BSP

Outlet connection: 3/8" BSP 60° Cone

Water requirement: 12 lpm @ 1 bar Minimum

Pump run sound pressure level: 79db @ 1 m

Pump run Flow switch: 0.5lpm

Weight: 24kg

Serviceability Access: Removable front cover with security screws

Internal Components: Corrosion resistant brass and stainless steel

Mounting: Floor or wall mount

Standing Pressure: Mains water pressure 1-10bar

Running Pressure: Adjustable 10-100bar

Mains low pressure monitoring: Set at 0.5 bar

Mains water over pressure protection: Pressure relief set at 20bar

Pump run time: 10min or 30min (adjustable with pump and actuated ball valve shut off)

Operation: Wet type or pre-action linked to smoke detection

Self-test: Monthly self-test

Heat protection: Thermal fuse set at 100°C

Fire relay: 2x NO / NC volt free 30vDC 1 A

Fault relay: 2x NO / NC volt free 30vDC 1 A

Priority demand valve output: 12v 1A

Power out: 12v 1A

Power monitoring: Battery backed up audible alarm for fault monitoring

Battery monitoring: Check every 8mins if battery is detached

System indication: Internal LCD display

Control valve: Integral isolation valve, drain valve & pressure gauge

Strainer: Internal 500 micron filter

IP Rating: IP53

Manual controls: Internal and optional external manual start and stop button



#### **KEY BENEFITS**



**EASY INSTALLATION** 



USES JUST 12L/MIN AT 1 BAR OF PRESSURE



NO STORED WATER NEEDED



80% LESS WATER THAN STANDARD SPRINKLERS



**FULLY COMPLIANT** 

#### **KEY FEATURES**

#### **Excellent Quality Assured**

iCO is independently tested in line with automatic water fire suppression systems standards.

### Neat, Compact Design

All iCO system components are integrated and housed within the iCO pump unit: no untidy valves or hoses.

#### **Automated Self-Test**

The iCO pump unit automatically tests itself once a month to ensure the unit is functioning correctly.

#### Removable Cover

The iCO pump unit has a removable cover allowing easy access for servicing and maintenance.

## **Outstanding Durability**

The iCO pump unit is comprised of steel: protecting it from fire and mechanical damage.

## Wall or Floor Mounted

The iCO pump will fit in most kitchen cupboards or can be wall mounted if preferred.

#### Adjustable Run Time

The iCO pump can be adjusted to suit a 30min (Residential) or 10min (Domestic) application, depending on the need.

## Adjustable Run Pressure

The iCO pump can be adjusted from 10 - 100bar to suit the particular building or application.

## Actuated Ball Valve

iCO has an integrated actuated ball valve to shut off the water and power supply following elapse of the selected run time.

#### **External Power Out**

12V power out for powering 3rd party equipment such as GSM alarm diallers for remote monitoring or external relays.

#### **Battery Backup**

Battery backup to provide audible alarm in the event of power loss or system failure.

#### LCD Display

An internal LCD display is provided on the control & monitoring board to indicate the status of the system.

#### Thermal Fuse

A thermal fuse has been provided on the control & monitoring board to cut power if the temperature exceeds  $100^{\circ}$ C.

## Manual Start/Stop Button

The iCO pump unit has a connection point for an (optional) manual start/stop button.

## Double Knock Activation

The iCO nozzles are activated by a double knock trigger (heat/smoke): significantly reducing the risk of false activation.

#### Additional Relay Connections

iCO provides 2 fault  $\&\,2$  alarm relays as standard for connection to 3rd party equipment such as fire alarms and AOV's.

## Drip Tray with Float Switch

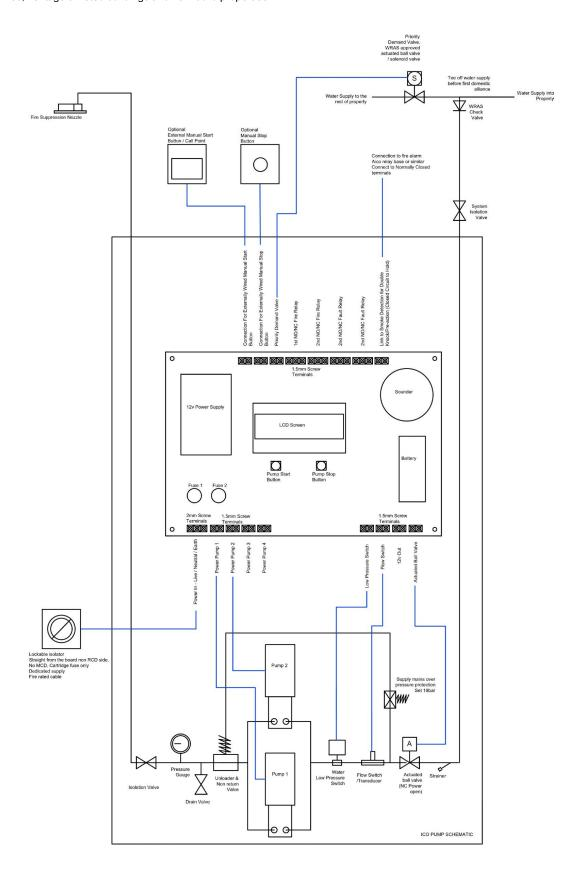
The iCO float switch will close the actuated ball valve in the event of a leak: shutting off the water supply to avoid damage.

## Real Time Monitoring and Alerts

iCO System GSM Monitoring provides real time alerts to your smart phone in case of emergency or fault.

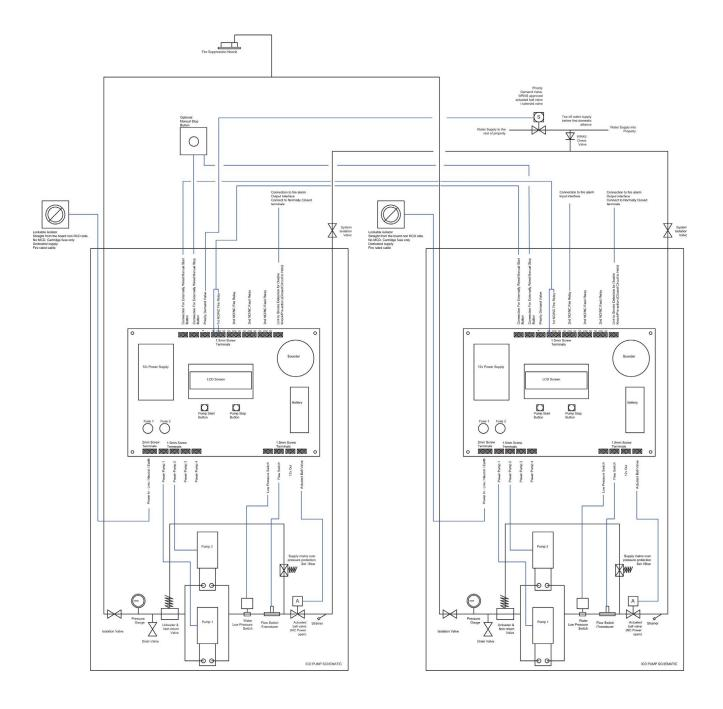
## TECHNICAL PUMP SCHEMATIC (DOMESTIC)

Private homes, heritage or listed buildings and new-build properties.

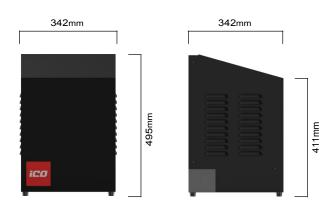


## TECHNICAL PUMP SCHEMATIC (RESIDENTIAL)

Apartment blocks, care homes, student accommodation, hotels and other HMOs (houses in multiple occupancy).



## **DIMENSIONS (MM)**



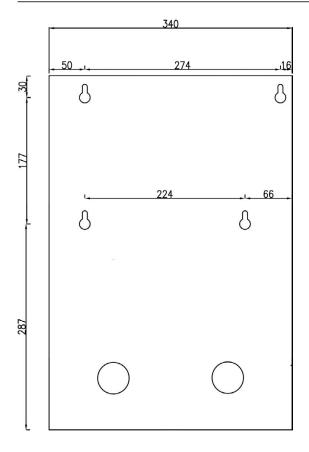
### **INSTALLATION**

Our cost efficient and easy to install solution is designed specifically for the residential and domestic markets, offering design flexibility whilst providing faster and more reliable fire suppression.

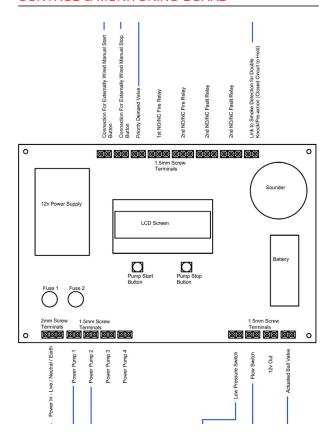
As a leading manufacturer of fire suppression systems, iCO sell through a network of accredited distributors in the UK and overseas.

iCO systems must be designed, installed and commissioned by an accredited installer. On-going systems should be also maintained annually by an accredited installer.

## WALL MOUNT DETAILS



### **CONTROL & MONITORING BOARD**



## CONTINUED PROFESSIONAL DEVELOPMENT

iCO provide CPD (continued professional development) presentations and online webinars for architects, fire safety officers, building control officers and other industry professionals.

For more information or to book onto a course, contact your local installer.

## **TESTING & CERTIFICATION**

iCO is ISO9001 accredited for the design, manufacture and supply of water mist fire suppression systems.

iCO has been independently tested by Exova Warrington Fire, a UKAS accredited laboratory. The iCO system meets the performance requirements of BS:8458 Residential Water Mist Standards and BS:9252 Sprinkler Standards, as validated by the BSI Verification Certificate.

All test reports are available on request.



### **ACCREDITATION**







